An Easter story

Here are some Easter pictures, can you write a story about what might have happened in the pictures?









Your rabbits could

be:

Нарру Greedy

Mischievous

Excited

Learn about the Easter story by making an Easter Garden.

Easter Garden

You will need:

- · Plastic plant tray
- · Soil
- · Moss

- · Small stones, pebbles or gravel
- 1 large stone · Small flowerpot
- · Some small flowering plants, such as mini daffodils
- · 6 sticks
- · Gardening trowel
- · String or twine

https:/ /www.

youtub e.com/

watch? v=bkN

TU Vv 5Ew

Easter baking

Make your favourite Easter bakes. Share them on twitter @JCAWakefield.



How to make... **Hot Cross Cookies**

Ingredients Equipment

200g of softened butter, plus extra Oven

200g of white chocolate chips Cooling rack

Two baking traus Large mixing bowl Wooden Spoon Small bowl (for chocolate melting)

100g of sultanas Piping bag (or teaspoon)

fondue.

Have an Faster egg hunt.

Make a paper mache chick

Make a paper

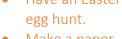
Paper plate basket

Easter baking

Some websites you might want to have a look on to get some more ideas:

- 1. https://www.pinterest.co.uk/
- https://www.twinkl.co.uk/
- https://www.easypeasyandfun.com/ 15-must-do-easter-crafts-andactivities-for-kids/
- Egg and spoon race.
- Jelly bean or a sweet guessing game.
- Plant flowers or do some gardening.
- Decorate an Easter egg (entering the competition).

Make a chocolate





mache basket



Make your own egg style puzzle games:

- Colour by numbers an Easter egg
- Complete a times table mosaic
- Complete some egg symmetry





ake a dough. After doing this, add the sultanas and 100g of the white chocolate 5. Bake in the oven for 10 minutes until they look golden and yummı





